# **3 Phase Power Quality Analyser with Flicker & Harmonics**

# Ranger Power Master 3000HF (PM3000HF)

Three Phase Power Quality Recording Analyser with Flicker and Harmonics



## Take Control of your PQ Measurements Today

- Are your machines deteriorating due to poor power quality?
- Can you save money distributing your load?
- Are you wasting energy?
- Find out...and much more with the PM3000.

Now with optional **Bluetooth**®

for remote communication. Hold your screen in your hand.

## **Correct Data First Time**

Our patented **Single Cycle Adaptive Store**<sup>™</sup> recording process provides single cycle measurements over long recording periods.

All the measurements you need first time out, without setting any thresholds!

## The PM3000HF...is for everyday use

A 3 phase power quality analyser with a user-friendly, graphical touch screen provides you with all the information you need to get the answers to your power quality questions.

## ...gives detail in your recordings where you need it

Record detail down to a single cycle whenever a disturbance occurs, without setting any thresholds, with our unique data storage technique Single Cycle Adaptive Store<sup>™</sup>. Record this detail up to 2 months with our new Memory Extension to 64MB.

### ...records 16 Channels, from 100s of measurements

The PM3000 records and displays up to 16 detailed channels simultaneously. Choose from voltage, current, power, power factor, VAR's, phase angle, frequency, unbalance, THD, and much more. The PM3000 can measure 100s of individual parameters.

## ... is easy to set-up, you don't have to set thresholds

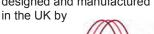
Setting up is easy. Simply use it as a meter or download recordings to your PC for further analysis.

Technical help: support@outramresearch.co.uk +44 (0)1243 573050 Sales enquiries: sales@outramresearch.co.uk +44 (0)1243 573050

## **Highly Accurate**

- Individual Harmonics to the 15th, %THD to the 25th.
- Instantaneous Flicker
  sensation, short term and
  long term Flicker to
  IEC61000-4-15
- Power Parameters, Unbalance, Phase Angle, Frequency, inrush current and much more.







# **3 Phase Power Quality Analyser with Flicker & Harmonics**

# $PM3000HF \ \ \text{with Harmonics and Flicker}$



- 23 pre-loaded configurations are set for 3, 2 and single phase hook ups with a variety of recording channels. These are selected for measuring voltage, current, power, power factor, harmonics, flicker, unbalance and more.
- Phasor Diagram Display is a graphical touch screen interface that ensures correct hook up, provides suggestions upon detecting errors and determines if current sensor is properly orientated.



Examples of the user friendly touch screen Display:

- On-screen HELP guides users through configuration and hook up.
- Capable of storing up to 127 configuration or data files.


httert.

DIR

pieres e

- The PM3000 measures both AC and DC Power (optional)
- 5 memory options available: 1MB, 8MB, 16MB, 32MB & 64MB

- Measures to the EN50160 Standard
- The PM3000 runs off the voltage being measured. For voltages below 50V use an AC/DC 12V charger.
- Battery back up provides 10 minutes
  resettable timed ride-through in case of power
  outage
- Fused voltage leads and internally fused voltage inputs protect valuable equipment
- Rugged, compact, portable case is lockable. Unit is lightweight, reliable and easy to use.
- Safety: 600V Cat III, pollution level 2 unit. Very small size, will fit in most panels and allow the door to be closed. Review screen remotely via Bluetooth.
- Field programmable software and firmware updates
- RS232, with MODBUS ASCII protocol or modem communications.
- Data analysis is easy with our and comprehensive software Pronto for Windows (included in your kit).



# Great value 3 Phase Power Quality Analyser with Flicker and Individual Harmonics to the 15th

## PM3000HF Kit

- PM3000HF Power Quality Analyser
- Three 24" 3000 Amp flexible current clamps (max. conductor size 8")
- Four voltage input cables with fusing
- 9-Pin RS232 Serial Download Cable
- Three Neutral Common Leads
- Mains Lead
- Customised Bag with Tool Roll
- Pronto For Windows Analysis Software
- Customer CD with Operation Manual
- Braid for personal cable management



 Optional Android Tablet/ Mobile Phone or Netbook for Bluetooth Communication

# Exclusive! Single Cycle Adaptive Store<sup>™</sup>

"Starting from scratch we would have spent weeks zeroing in on something like this on a conventional recorder, but the PM logger caught it on the first try, with no special setup"

Pat Coleman, Southern Company, USA, 2010

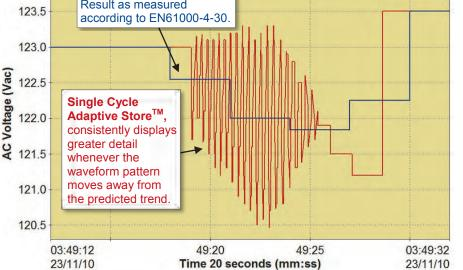
Adaptive Store is our patented compression technology available in all PM Series Analysers. It automatically records the chosen parameters in great detail and at high sampling rates when anomalies and deviations from the predicted trend occur.

#### Adaptive Store is designed to make the best use of available memory, whilst meeting two conflicting

requirements:

 to provide long-term trend data, observing the worst extremes of max and min values, and;

 to provide detail where new activity occurs, i.e., detecting and capturing sudden changes.

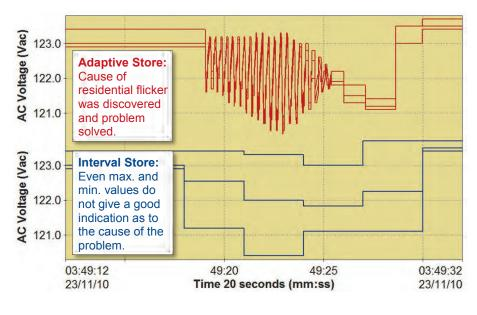


Outram's Adaptive Store vs. Interval Store (3 sec averages) of Van

Adaptive Store assesses signal conditions in real time without having to set thresholds. The only required user parameter is the total time of the recording.

#### Adaptive Store recognises the unpredictability of future signal activity

This unique method of *anticipating* the possible signal path has many advantages. For example:



#### Max, Min and Average of Van: Adaptive Store vs. Interval Store

 it allows for immediate reaction to transients capturing the entire duration of the disturbance, and;

 it works with extremely long recording periods.

By automatically adjusting the thresholds distinguishing the anomalies from the trend as signal dynamics change or the available memory becomes full, Adaptive Store ensures that less significant phenomena can be summarised and greater detail recorded for abnormal behaviour.

The Single Cycle Adaptive Store<sup>™</sup> recording mode is the most powerful automatic data compression system available in any data logger on the market.

## Result as measured

# **3 Phase Power Quality Analyser with Flicker & Harmonics**

# Exclusive Software, Pronto for Windows

How to make the most of all your recorded data: Use our **Pronto for Windows Software**, the best graphing software on the market for use with all PM Analysers

### STANDARD REPORTS

Generate graphs and tables suitable for EN50160 reports.

## UPSTREAM OR DOWNSTREAM?

Our Adaptive Store recording regime can deliver enough detail to indicate whether a disturbance is coming from upstream or downstream from where the measurement was taken. Work it out by looking at the relationship between the voltage and current data streams.

### COMPARE LIKE WITH LIKE?


From your own recorded data in Pronto you can load the same configuration back into the analyser to record the same measurements again and again.

### TECHNICAL SUPPORT

Technical support is available from those who either designed the unit or have over 20 yrs experience with the Ranger and PM series.

Who better to instruct you how to make the most of your analyser?

**Pronto for Windows** is a full-featured, Windows based program designed to extract data from the Power Master series and present it either graphically or in tables for straightforward analysis.



Analyse detailed data that Single Cycle Adaptive Store<sup>™</sup> has captured automatically

Pronto for Windows is the only program you will need to communicate, analyse, report, and manage your data (as well as configure the analyser itself).

Through the use of easy to follow 'assistants' and pre-loaded templates create graphs and tables for emails and hard copy reports simply and quickly. Manage and save your favourites to create the same graphs recording after recording.

A Decision	Seen by the by		100			10	and the	1.1
10 serves	Ret	function	tes the	These	Ouro	el Flami	lend -	Cardly
Frents	9							
A Longman	- Calman							
A Aventions	D III D Alafter							
	CA Nor BRUCE	- more of the post of	Control., Nac.		· 6	10.6	1.0.9	
	CA AN BRAT	HUE of Deput B- HUE of Deput B	Cantest. Aut.			10.5	12546.	
	2 A As Bill of br	Bill of Second Se	Control. Aut	0.00		10.0	12100.	
Analyses	- CANDERS	ACTIVATION (	Tappet, Th	2.	10.1	100	121.00	
101 Tales	C A fadey fab	Restory Restory	Todaya	These ave	12	100	1218	
	CALCEL SHE Fast / Hat	Lincoles at \$100. of \$44 with respect to \$100.	takent. He	100	5	ter C	121.00	
	A Call Hill has Viat	1. Mindows Hill of Nan Alth. surgert in Lin-	Tokeyt The	-	2.1	100	1718	
	TALLER OF BALL	C. Mindows & Well of West and Low Street Street Street	takent, the	2	2.1	100	121.00	
	C & Strengt Trang	Restor Temperature	Intern. T.	Alerte.	1.00	10.0	1218	
	2 A Tex Bill of Ves	Bliff of Dignal San	Dellappi, Sar	105			1.71.ML	
	2 A Van Shill of Van	Mill of Deput like-	Different of Tax'		G		121.01	
	R A Ver Bill of Ven	Mill of Deput New	Indept. No.	10%	18	51.0	1.75.85.	
	2 A for BH of Ver	Mills of Seguel Stee	tolept. Ser	-	1	***	125.00.	Berti


Pronto for Windows Project Browser

The selection of icons on the toolbar makes all commonly used instructions such as zooming, statistical analysis, annotation, downloading, and printing as easy as pointing and clicking the mouse.

Simply 'copy & paste' graphs into any word processing program and export tables straight to Excel or PQDIF for further analysis.

Sales enquiries: sales@outramresearch.co.uk +44 (0)1243 573050 Technical help: support@outramresearch.co.uk +44 (0)1243 573050





Sample Graphical Data of Voltage & Current


#### **More Pronto Features:**

- Analyser configuration is saved with data for retrieval any time
- Easy file management tools
- Watch our New video tutorials on-line
  - Reporting Tools: Exceedence reports Summary statistics Tabular Listings Custom Reports saved as templates

	Freedomes Bannet	a Change Transal	With the second	A 1 44		
	Exceedence Report for Short Term Flicker over 1.0 10 11 05					
		101105				
T ON MARCINE.	Orest Flicker Data with Rep	orts -				
Directory	C./Prontodw/Projectsh					
Saliject	barring up-controller					
Autor	BBurno					
Content	sconces controler 3 to 10 ter	es e socal				
Exceptionut	Stort Level Progenouer 1 6					
Created by:	Jeremy Jaxaman					
Created on	0010-05 10.00					
Starttine	08/08/05 10 48:35					
Eastone	081505104555					
E sceptions Found	-13					
Test Mode.	al dela					
Exceedences to	r Pst VI 10 mins					
Lipper Laws	-1.00					
LOWER LAND!	Notific Sec.					
Fest For	spore upper link					
Stat Dairy	End finte	Contion-	Machin Psi	Exceedence Type		
100005120000	ramonic i tablet	10.63 685	5.13	distant and loss		
	and the second s			date and see the		

Exceedence Report - Multiple reports generated after recording is concluded

- Unlimited traces on a screen
- Arrange traces on any axis, full freedom of editing on all aspects of a graph
- A comprehensive, context-sensitive help system



Harmonic Analysis of Waveform Events (PM7000 only)

# **Ranger PM3000 Product Specification**

**Input Voltage:** 3 channels 0-480 Vac. Sensors: In-line shrouded 4mm banana plugs and fused crocodile clips

**Input Current:** 3 channels. Sensors: Three 24" 3000 Amp Flexible Current Clamps supplied (Ranges 0-3000A, 0 - 400.0A, 0 - 50.00A) or can use with conventional 0 - 0.5 V ac voltage output current clamps.

DC measurement with suitable sensors optional

#### Channels: 16

Accuracy: Volts and wide range current < 0.25% True RMS +/-2 LSB's excluding sensors. Narrow range current < 1% True RMS excluding sensors. Zeroing function for DC

**Resolution:** Programmable to 0.1 Vac and 0.1 Aac 0.01V, 0.01A high resolution mode

#### Maths Channels:

**AC 1 Phase:** RMS, Stray Voltage RMS Hi Res < 35V, Real power, VARS (fund), Apparent Power, Power Factor, Phase angle, Frequency, Instantaneous Flicker Sensation, Short Term & Long Term Perceptibility, Flicker Flag

AC 2 Phase: Real Power, VARS (fund), Apparent Power, Power Factor

**AC 3 Phase:** Real Power, Reactive Power VARS (fund), Apparent Power, Power Factor, Voltage Unbalance, (Conventional & Sequential Components) Current Unbalance

*Harmonics*: Odds, Evens, Triplens, Individual Harmonics and Harmonic Direction to the 15th, K Factor, % Total Harmonic Distortion to the 25th, Harmonic Value

*Other Maths Option:* Channel X \* Constant, Channel X / Channel Y, Filtered Channel X, Internal Temperature, On Charge, Battery Volts, DC optional

Sampling: Continuous sampling at 64 times per cycle

**Recording:** Single cycle True RMS response time; 16 bit simultaneously sampling all signals

Memory: 5 options available: 1MB, 8MB, 16MB, 32MB & 64MB RAM

#### **Recording Mode and Rate:**

Adaptive Store: Unique storage management enables extended recording & single cycle resolution on significant signal changes *Point Store:* Selectable from single cycle rate to once every 12 hours

**Data Retention:** Back-up battery provides 2 month's retention @ 25°C (77°F )

**Power:** Requires 50-480 Vac from Phase A voltage measurement or separate power supply

Battery: 4 AA NiMH battery pack & 1 Lithium battery

Safety & Standards: IEC 61010, 600V Cat. III, Pollution level 2, CE, IEC 61326(EMC), IEC 61000-4-15

Internal fusing: PSU, Battery stack, fused voltage leads

#### **Communications:**

Serial Ports: RS232, (up to 230.4K baud); isolation>2.5kV. Bluetooth (wireless) (optional) Protocol: MODBUS ASCII touch-screen display 100 x 35 mm

*Computer Requirements for Pronto Software:* Windows 2000, XP, Vista, 7; 250MB hard drive space

**Display:** Backlit LCD graphic touchscreen display 2.5" x 1.35"

Case: Pelican 1120 Guard Box: Dimensions 8" x 6.5"x 3.5"

Weight: 2.5lbs (1.1kg) without leads and clamps Operating Temp: 14°F (-10°C) to 140°F (60°C)

# DELVING INTO THE DETAIL

Single Cycle Adaptive Store<sup>™</sup> records more detail when the measurement deviates from the predicted trend.

This PM series EXCLUSIVE storage technique means only the necessary information is captured in detail making the most of the unit memory and reducing analysis time.

### **FIND THE SOLUTION**

Could there be fire risks in your warehouse or problems with your power network?

Do not leave it to chance.

#### Find out with a **PM3000HF**.



sales@outramresearch.co.uk

### **TESTIMONIAL**

In short, we are very happy with the [Outram Analyser], and glad we found each other. Really because it does things and finds things which other kit doesn't touch! The "detailed recording" channels, and the ability to relate different channels, makes it ideal for answering questions like "what happened and why?"

R. Ball, National Grid UK, 2011.